



B+M slatted cladding system takes inspiration from natural western red cedar. This stunning material from the capped cladding range looks as impres sive as natural wood cladding with no need to paint, stain or oil. B+M cladding products come with a 25 year warranty.





#### Slatted

Length (mm) 2500 / 3600

Width (mm) 121 (112 installed)

Depth (mm) 24

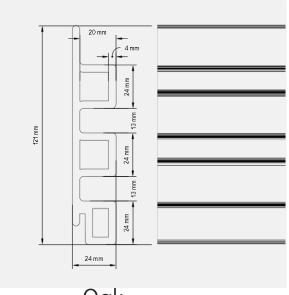
Weight (p/lm) 2.14kg

Material Wood Plastic Composite

Brushed finish

Finish Slatted 24mm Batten







3.6m 3112512036-CB 3112512036-BH 3112512036-OK

Length



#### EazyCladBenefits

B+M EazyClad composite products offer the benefits of additional HDPE capping. This results in a composite product that is more hardwearing, stain-resistant, and resistant to colour fading. We are so confident in the quality of our board that we offer an industry-leading 25 year warranty.





Not only easy to install, with our hidden clip system, B+M composite cladding is practical, low maintenance, and with our 25 year warrany,, will be sure to look good for years to come.



UV Stable with Colour Fade Warranty

All our EazyClad products (including Panel Cladding) are fade resistant. Although not entirely fade proof, our cladding has been extensively tested - including artificial weathering test - and we offer a warranty against fading due to weathering weathering due to light exposure and weathering in excess of 'AF=5' on the Hunter scale.

from recycled plastic and wood fibre. Choosing B+M ensures this waste material is diverted from landfill, and given a second life.

B+M Wood Plastic Composite products are made

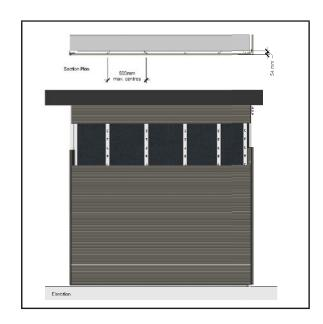
Sustainable Choice

B+M Architectural
Specialists in architectural glass systems

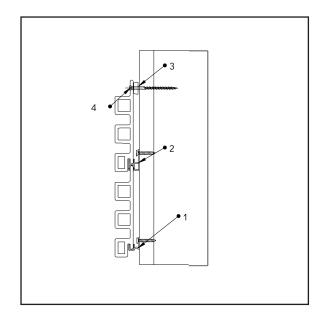


# Working Specification - Slatted Cladding

Drawings below show a typical installation detail for EazyClad slatted cladding, including maximum substructure centres, depiction of our hidden clips systems, and trims.

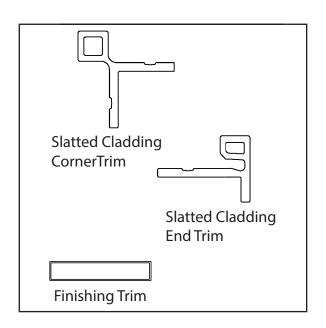


EazyClad cladding boards must be supported by a substructure placed at 500mm centres. For further information, please see EazyClad Cladding Installation Guide at www.bmsteel.co.uk



B+M cladding should always be used with HomeClad aluminium hidden clips system:

- 1. Starter Bar
- 2. Cladding Clip
- 3. Plastic Pad
- 4. Colour-coded screw



B+M comes with a choice of trim profiles - including an end trim, and corner trim for external corners, and a versatile finishing trim, whilst no trim is needed for internal corners to ensure that you always get a neat finish for your project.



# Specification Table

Property	Test Method	Test Result	Test Requirements	Verdict	Property	Test Method	Test Result	Test Requirements	Verdict
Appearance	EN 15534-1:2014 Section 6.1 EN 15534-4:2014 Section 4.3	None of visible difference which wascompared to control sample.		Pass	Moisture resistance under cyclic test conditions	EN 15534-1:2014 Section 8.3.2	Original MOR: 31.9 MPa After exposure, Mean MOR: 29.6MPa Deflection at 250N: Mean: 196 mm	Deflection under load at 250N Mean ≤ 6.0mm	
Linear Mass	EN 15534-1:2014 Section 6.5 EN 15534-4:2014 Section 4.4	Mean: 1788 g/m Max.: 1819 g/m Min.: 1748 g/m	Individual values≥95% declared value by the manufacturer.	N/A		EN 15534-4:2014 Section 4.5.5	Mean: 1.96 mm Max.: 2.02 mm	(Test span was at 500mm)  Water Absorption in weight:	Pass
Dimensions	EN 15534-1:2014 Section 6.6 EN 15534-4:2014 Section 4.4	Average Width: 121.02mm Average thickness: 25,14 mm Average Length: 1001mm Max. deviation from straightness in flotvise: 0.1mm Max. deviation from straightness in edgewise: 0.05mm Max. Cupping: 1.4mm		N/A	Boiling Test	EN 15534-1:2014 Section 8.3.3 EN 15534-4:2014 Section 4.5.5	Water absorption in weight: Mean: 1.57 % Max: 1.77 %	Mean ≤ 7 % Max. ≤ 9 %	Pass
					Linear thermal expansion coefficient	EN 15534-1:2014 Section 9.2 EN 15534-4:2014 Section 4.5.6	Mean: Longitudinal direction:	≤ 50×10-6 K-1	N/A
Falling mass impact resistance	EN 15534-1:2014 Annex A EN 15534-4:2014 Section 4.5.1	Max. Crack length (mm): No crack Max. Residual Indentation (mm): 0.12	None of 10 test specimens shall show a failure with a crack length ≥ 10 mm or a depth of residual indentation ≥ 0,5 mm.	Pass	Heat Reversion	ISO 11359-2:1999 EN 15534-1:2014 Section 9.3 EN 15534-4:2014 Section 4.5.7 EN 479:2018	46.0 ×10-6 K-1  Test Temperature: 100℃  Mean: 0.07 %		
Flexural properties	EN 15534-1:2014 Annex A EN 15534-4:2014 Section 4.5.2 Specified span: 500mm Testing Speed: 18.5mm	Ave. Bending Strength: 319 MPa Modulus of Elasticity in bending: 4725 MPa Deflection at 250 N: Mean: 1.45 mm Max. 1.73 mm	-Deflection under a load of 250 N Mean ≤ 5.0 mm	Pass	Heat build-up	EN 15534-1:2014 Section 9.4 EN 15534-4:2014 Section 4.5.7	Set temperature rise for use in horizontal position: 41 °C Actual temperature rise for black control specimen: 39.6 °C Temperature of test specimen: 34.4 °C Predicted heat build-up $\Delta T: -5.2$ °C	Test condition: ambient air temperature 23 ± 2 °C	
Creep behaviour	EN 15534-1:2014 Section 7.4.1 EN 15534-4:2014 Section 4.5.3	Span: 400 mm Mean ΔS: 2.97 mm Max. ΔS: 3.03 mm Mean ΔSr. 1.81 mm	Known span in use Mean $\Delta S \le 10$ mm Max. $\Delta S \le 13$ mm Mean $\Delta Sr \le 5$ mm	Pass	Resistance to indentation	EN 15534-1:2014 Section 7.5 EN 15534-4:2014 Section 4.5.7	Brinell hardness: 69 MPa Rate of elastic recovery: 53 %	Indenter: a hardened steel spher ical body with diameter of 10 mm Test load: Additional load of 2000N with preload of 20N Indentation time: (25 ± 5) s Recovery time: at least 24h	
Resistance to artificial weathering	EN 15534-1:2014 Section 8.1 EN 15534-4:2014 Section 4.5.5 ISO 4892-2: 2013, cycle 1	After 2000h exposure: $\Delta L^* = 2.42$ , $\Delta a^* = 0.70$ , $\Delta b^* = 1.44$ $\Delta E^* = 3.54$ Grey scale = 3	$\Delta L^*, \Delta a^*$ and $\Delta b^*$ shall be declared	N/A	Neutral salt spray test	EN 15534-1:2014 Section 8.6 ISO 9227:2017 EN 15534-4:2014 Section 4.5.7	After 300h exposure: $\Delta L^*$ = -0.94, $\Delta a^*$ = 0.70, $\Delta b^*$ = 0.19 $\Delta E^*$ = 1.2 Grey scale = 4-5	300 hours exposure time	
Swelling and water absorption (28 days immersion)	EN 15534-1:2014 Section 8.3.1 EN 15534-4:2014 Section 4.5.5	Mean Swelling: 0.41% in thickness; 0.36% in width; 023.% length Max. Swelling: 0.60% in thickness; 0.43% in width; 0.29% in length Water Absorption Mean: 2.71%	<0.4% length Max. Swelling: <5% in thickness; <1.2% in width; <0.4% in length Water Absorption Mean: <57%		Fire Resistance	EN 13501-1:2018 EN 15534-1:2014	Standard Option  Classification: D-s1, d0		r
Fungi Resistance Test	ISO 16869: 2008	Max: 291% Rating 1: The material is partially protected against fungal attack or generally not susceptible to such attack	Max.: ≤9%  Test conditions: 21 days, Humidity>85%RH, Temperature:		Screw withdrawal	Section 7.6 EN 13446:2002 EN15534-5:2014 Section 4.5.6	Withdrawal capacity: 27.5 N/mm²		
			25°C		Pull through resistance	EN 15534-1:2014 Section 7.7 EN 1383:2016 EN 15534-5:2014 Section 4.5.6	Pull through parameter: 16.6 N/mm²	Test screw of 7.5mm diameter head was used	